

Ravaglioli

WHEEL BALANCERS



P7.340 scan

G

P7.340RS

4.140 scan

4.140RS

3.140RS

3.124HD

2.119HD

GTL

4.140RC

2.120RC





 $\begin{array}{l} \textrm{24 volt motor with} \\ \textrm{low speed rotation} = \begin{array}{l} \textit{min. power} \\ \textit{consumption} \end{array}$





3D (or 4D) **TOUCHSPINBALANCER**

MONITOR 19" TOUCH SCREEN

Color monitor TFT SVGA 19" - Industrial PC with static hard disk 3D Graphic.





DOUBLE WHEEL STOP









SOFTWARE GUIDED BALANCING



Summarizes the way in which you are working and suggests additional operations







SPOKE







AIR-LOCK → GP7 SERIES

Pneumatic Locking



HANDSFREE ACQUISITION OF WHEEL DATA

AUTOMATIC BALANCING PROGRAM SELECTION



TECHNICAL DATA	
Rim diameter	10" - 30" (automatic)
Rim width	1,5" - 22"
Max. wheel weight	154 lbs
Read-out accurancy	1g - (0,035 oz)
Cycle time	6 s
Rotation speed	< 100 rpm
Power supply	110V single phase



RS models include 1 + 2





GP7.340SCAN



EXTERNAL POSITION

AUTOMATIC DISTANCE + DIAMETER MEASUREMENT



Automatic storage of distance and diameter up to 30".

RUN OUT MEASUREMENT



Rim run-out measurement with internal data gauge.



AluS, AluS1, AluS2, Stat, Stat1, Stat2, Dynamic program. Quick selection with

internal data gauge.



Internal data gauge with stop in position.

3D (or 4D) **TOUCHSPINBALANCER**

TOUCHSPIN G4.140 SMART BALANCER

Premium 3-D System with electronic runout measurement meter. The industry's easiest balancer to operate allows complete use of Static, Dynamic, and Special alloy modes for tape weights without pushing a single button. For the most complicated programs such as hidden weights only one of the four color coded buttons is required. The digital arm delivers a fast and accurate measurement of tire and wheel runout and also automatically enters the width data for the wheel.

Color monitor TFT SVGA 19" - Industrial PC with static hard disk 3D Graphic.



Only 7 color coded buttons operate the entire system

THE WORLD'S SIMPLEST BALANCING SYSTEM RAV TouchSpin Technology

Simply enter wheel data with automatic arms and lower the hood. The RAV System selects the balancing mode you desire and starts the spin cycle. System stops the wheel automatically in the correct position for weight placement.

- No operator's manual necessary for complex balancing procedures.
- Automatic gauges take the place of complicated keypad interaction.





AUTOMATIC STOP (IN)



Fast and precise indication of the wheel weights position.








AUTOMATIC INTERNAL RUN OUT



Rim eccentricity measurement.



ALUS1 ALUS2 STAT STAT1 STAT2 DYNAMIC





TECHNICAL DATA	
Rim diameter	10" - 30" (automatic)
Rim width	1,5" - 22"
Max. wheel weight	154 lbs
Read-out accurancy	1g - (0,035 oz)
Cycle time	6 s
Rotation speed	< 100 rpm
Power supply	110V single phase



3D (or 4D) **TOUCHSPINBALANCER**

TOUCHSPIN G3.140 BALANCER

Premium 3-D System with affordable 4-D upgrade option. Precise and fast with average 6 second cycle times, this durable DC driven workhorse maybe the most perfect balancer ever for the busy workshop. Standard with 4 cones and speed nut. Optional GAR213 automatic width data entry arm. Can be upgraded now or in the future by adding the RAV Sonar Runout Measurement and our Bluetooth printer interface kit.

AUTOMATIC DISTANCE + DIAMETER MEASUREMENT





Automatic storage of distance and diameter.





Quick selection with internal data gauge.

RUN OUT MEASUREMENT



Rim run-out measurement with internal data gauge.



DOUBLE WHEEL STOP

Wheel stops automatically in both outside and inside unbalance position.

G3.140RS



SOFTWARE GUIDED BALANCING









3 Automatic ALU S programs.



Hidden weight program

TECHNICAL DATA	
Rim diameter	10" - 26" (automatic)
Rim width	1,5" - 22"
Max. wheel weight	154 lbs
Read-out accurancy	1g - (0,035 oz)
Cycle time	6 s
Rotation speed	< 100 rpm
Power supply	110V single phase

ELECTRONIC WHEEL BALANCER WITH MICROPROCESSOR



G3.124HD

DIGITAL BALANCER G3.124HD

2-D Model Easily Upgradeable to 3-D

- · Professional machine, which offers all the features requested by the most demanding operators.
- · Maximum precision granted by the automatic measurement of distance and diameter and by the automatic ALU 5 and PAX programmes.
- · Quick balancing process thanks to the automatic start when the cover is lowered and automatic stop of the wheel in the external unbalanced position.
- · Easy operation thanks to interactive inputs, which guide the operator during all the phases of the balancing process.

Caliper for automatic distance and diameter measurement. Automatic ALU S programme.

TECHNICAL DATA	
Rim diameter	10" - 30" / 10" - 26" (automatic)
Rim width	1,5" - 22"
Max. wheel weight	154 lbs
Read-out accurancy	1g - (0,035 oz)
Cycle time	6 s
Rotation speed	< 100 rpm
Power supply	110V single phase



LARGE SIZE DIGITAL DISPLAY

STANDARD BALANCERS

DIGITAL BALANCER G2.119RD

High performance and Digital display at a very affordable price. Like all RAV premium balancers this machine is DC driven with precise results available in a 6 second cycle time. E-Z balancer software includes all standard programs plus special programs for tape weights. Standard with protective hood, 4 cone adapter set, and speed nut kit.

- 6 second cycle time!
- DC DRIVE!

· NEW DIGITAL DISPLAY · TWO DIMENSIONAL AUTO DATA ENTRY

TECHNICAL DATA	
Rim diameter	10" - 30" / 10" - 26" (automatic
Rim width	1,5" - 22"
Max. wheel weight	143 lbs
Read-out accurancy	1g - (0,035 oz)
Cycle time	6 s
Rotation speed	< 100 rpm
Power supply	110V single phase



WEIGHT POSITION

12 PROGRAMMES

MATCHING



VIDEO TRUCK BALANCER

GTL4.140RC VIDEO TRUCK BALANCER

Powerful and rugged enough for the heaviest commercial wheels ... accurate enough for the famous race cars of Italy. The versatility of this machine is unsurpassed within our industry. Can be accessorized for complete automotive, light truck and medium duty truck applications. Software is displayed on full color 17" LCD making easy operation out of even complicated balancing procedures.

- Powerful DC drive system
- Full range of truck and automotive software
- · Auto distance and diameter input
- · Automatic stop with air lock at 12'o'clock for correct weight placement
- · Extremely fast cycle times
- Pneumatic lift and machine are rated to handle 440 lb. assemblies
- · Optional car and light truck adaptors available
- · Calibration fixture included

GTL4.140 AUTOMATIC DISTANCE + DIAMETER MEASUREMENT Digital calliper with optical sensor, with alloy shaft

TECHNICAL DATA	
Rim diameter	10" - 30" / 10" - 26" (automatic)
Rim width	1,5" - 22"
Max. wheel weight	440 lbs
Read-out accurancy Truck	5g - (0,17 oz)
Read-out accurancy Cars	1g - (0,035 oz)
Rotation speed Truck	80 rpm
Rotation speed Cars	100 rpm
Power supply	110 V (single phase)

GTL4.140HC **DOUBLE WHEEL STOP**

















One push of the green key and wheel advances and automatically stops in the internal balance position.

STANDARD EQUIPMENT



- · Width measuring caliper
- · Weight hammer



GAR122 - GAR103 GAR114 (Ø 7.9"-8.7"-11")



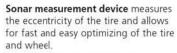


OPTIONS



GAR113 (@ 4.6"-6.8")


Upgrade system with sonar runout measurement and bluetooth printer interface kit.




Bluetooth wireless printer interface kit transfer data from the wheel balancer to your office pc. This allows reports and graphics to be printed by your office printer showing balance and eccentricity conditions of the tire and wheel.







GAR214TK - SONAR RUN OUT (GAR266T required)



STANDARDTRUCK BALANCER

TOUCHSPIN GTL2.12ORC TRUCK-CAR LT. TRUCK BALANCER

Rugged, dependable and accurate system in a lower cost machine. LCD display allows easy use of all functions including tape weight programs.

Same 440 lb. rated pneumatic lift and accessory set. Precisely accurate for cars and light truck wheels simply add additional adaptors. A precise and dependable workhorse for the fleet or tire shop.

- DC Drive System
- Standard software
- · Manual data entry
- LCD Display
- Fast Cycle Times
- · Accuracy to within one gram
- · Optional car and light truck adapters
- Calibration fixture included

TECHNICAL DATA	
Rim diameter	10" - 30" / 10" - 26" (automatic)
Rim width	1,5" - 22"
Max. wheel weight	440 lbs
Read-out accurancy Truck	5g - (0,17 oz)
Read-out accurancy Cars	1g - (0,035 oz)
Cycle time	6 s
Rotation speed	< 100 rpm
Power supply	110V single phase



5" x 1 1/2" Backlit graphic LCD display.



GTL2.120RC

STANDARD EQUIPMENT



- · Width measuring caliper
- Weight hammer



GAR 122 - GAR 103 GAR114 (Ø 7.9"-8.7"-11")



Calibration Kit

OPTIONS



GAR 113 (Ø 4.6"-6.8")

TRUCK BALANCER ACCESSORIES





GAR 171 (3 x 170, 186, 205, 222, 245) **GAR 172** (4 x 275, 285) **GAR 173** (5 x 225, 286, 335)



GAR 172 GA



GAR 124 Space for GAR 112



GAR 161 22,5"-18° FISCHER (Europa) GAR 162 20"-28° DAYTON (USA) GAR 163 24"-28° DAYTON (USA)

BALANCER ACCESSORIES

AUTOMOTIVE BALANCER ACCESSORIES



Plastic Caliper & Pilers



Quick clamp for cars



GAR124 Light Truck Cone & Spacer kit



GAR 113 (Ø 4.64" - 6.85")





GAR133 (→ GAR132) Set of short stands





GAR 112 (Ø 3.74" - 4.88") Off-road vehicles



Vans and light trucks



GAR325 - WHEEL LIFT GAR324 - NO GRAVITY WHEEL LIFT Automatic compensation of wheel



GAR112 (Ø 95-124mm) Off-road vehicles



GAR131H Universal flange



GAR 132 Precision flange



GAR322 (→ GP4.140R, G4.140R) Fixed laser



GAR334 LASERHEAD



Internal and external laser blade shows precise 12 o'clock position in dynamic mode.



GAR 303 Digital sensor for wheel width and eccentricity measurement



GAR316 (→ GAR 305)



GAR315 (→ GAR 307)

Ultrasound run out sensor



Distributed by



COMPANY WITH QUALITY SYSTEMS CERTIFIED BY DNV =ISO 9001/200=